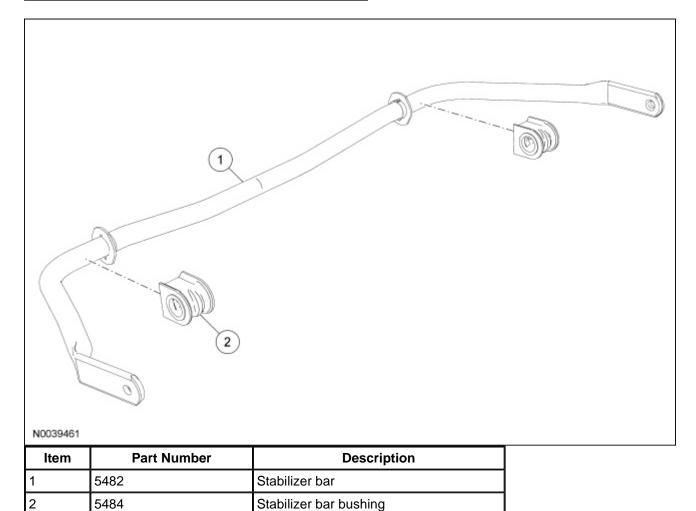
## **Stabilizer Bar Bushing**

Material

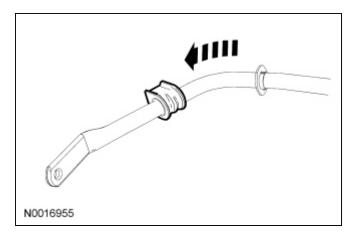
ltem	Specification
Silicone Spray Lubricant XL-6	ESR-M13P4-A



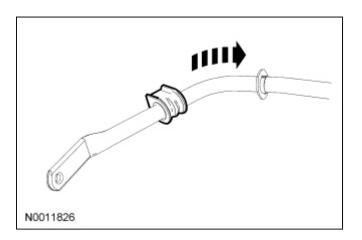
## **Removal and Installation**

- 1. Remove the stabilizer bar. For additional information, refer to Stabilizer Bar in this section.
- 2. **NOTE:** To aid removal, apply a light coat of lubricant to the necessary parts of the front stabilizer bar.

Remove the stabilizer bar bushing by sliding it off the stabilizer bar.



3. **NOTE:** To aid installation, apply a light coat of lubricant to the necessary parts of the front stabilizer bar and the inside diameter of the stabilizer bar bushing.



To install, reverse the removal procedure.